multitek

M560



multitek



POWERSIG

The M560 PowerSig is a complete 1 phase or 3 phase multifunction AC power transducer, providing up to 3 analogue outputs and the option of RS485 communication port. Most of the parameters measured by PowerSig can be assigned to the analogue outputs.

PARAMETERS MEASURED

- * Phase Voltage (V)
- * Line Voltage (V)
- * Phase Current (I)
- * Frequency (Hz)
- * Active Power per phase (W)
- * System Active Power (W)
- * Reactive Power per phase (VAr)
- * System Reactive Power (VAr)
- * Apparent Power per phase (VA)
- * System Apparent Power (VA)
- * Import Active Energy (W.h)
- * Export Active Energy (W.h)
- * Import Reactive Energy (VAr.h)
- * Export Reactive Energy (VAr.h)
- * Apparent Energy (VA.h)
- * Ampere Energy (A.h)
- * Power Factor per phase (P.F.)
- * System Power Factor (P.F.)
- * Amp Demand (Ad)
- * Watt Demand (Wd)
- * V A Demand (VAd)
- * Maximum Amp Demand (Max Ad)
- * Maximum Watt Demand Import (Max Wd)
- * Maximum Watt Demand Export (Max Wd)
- * Maximum VA Demand (Max VAd)
- * Neutral Current

ANALOGUE OUTPUTS

Up-to 3 fully isolated analogue outputs are available. Most of the parameters measured can be assigned to the outputs. Outputs can be either DC mA or DC volts.

If PowerSig is purchased without the option of RS485 the user must specify which parameter is required for each output when ordering.

OPTIONS COMMUNICATION

PowerSig uses RS485 Modbus protocol. This enables remote reading and programming of the PowerSig via a host computer.

The RS485 allows up to 32 PowerSigs to be connected in parallel, allowing them to be used with PC, PLC, RTU, Data loggers and Scada programs.

The PowerSig's communication port is auto-configurable meaning that when connected to an existing Modbus network it will automatically set Baud rate, Parity and Stop bits. A red LED is provided to indicate power is present, and the unit is communicating correctly. Programming.

The following can be programmed via the RS485 port: CT and VT ratios, assigning parameters to outputs, pulse duration, relay divisor.

Software.

Set-up and monitoring software is available free from your Multitek distributor or visit the Multitek website www.multitek-ltd.com

PULSED OUTPUT

An option of pulsed output via a relay is offered. The pulsed output can be assigned to W.h, Var.h (import or export), A.h or VA.h. Optionally the relay can also be used as a control relay.

ORDERING INFORMATION

11111011
Example
M560-AT9
230 / 400V AC
5A AC
50Hz
230V
3 x 4-20mA
RS485 Modbus.

GENERAL SPECIFICATION

INPUT

Rated Un Direct connected voltages between

57.8 and 600 V. Specify nominal.

Range 2-120% *Un*

Overload 1.5 x Un cont. 4 x Un for 1 sec

Rated In 1 or 5 amp Range 0-120% In

Burden 0.5VA per phase Volts & Amps Overload 4 x In continuous. 50 x In for 1sec Frequency 50/60 Hz nominal range 45/65Hz

ACCURACY

Specified @ 23°C 10%-Un 10%-In

Parameters unless stated Class 0.3% to IEC 688

Volts and Amps Class 0.25% to IEC

688

Frequency Class 0.1Hz to IEC 688
Power Factor Class 1.0% to IEC 688

Active & Reactive Energy 1% of reading IEC1036

INSULATION

Test Voltage 4 kV RMS 50 Hz for 1 min

Inputs/Case/Auxiliary/Output

3kV RS485 / Outputs

1.5kV Relay

1kV between Outputs.

Impulse Test EMC 5kV transient complying

with IEC 801 / EN 55020 HF

Surge withstand IEC 801 / EN55020

ANSI C37.90A

Interference EHF 2.5 kV 1Mhz

complying with IEC 255-4

Protection Class II complying with IEC348

APPLIED STANDARDS

General IEC 688 BSEN60688,

BS4889, IEC 359

EMC Emissions BSEN50081/1

Immunity BSEN50082/2

Safety IEC 1010, BSEN601010

AUXILIARY

AC voltage 115 or 230 or 277 volts (±15%)
DC voltage 12/24/48/110/125 volts (±15%)

ENVIRONMENTAL

Working Temperature 0 to +60 deg C

Storage Temperature -30 to +65 deg C

Temperature Coefficient 0.01% per deg C

multitek [©]



ANALOGUE OUTPUTS

3 outputs Programmable to any 3 parameters

(Apart from energy measurements)

Rated value Specified @ 20mA

0-1mA into <10 kOhm load 0-5mA into <2 kOhm load 0-10mA into <1 kOhm load 0-20mA into <0.5 kOhm load 4-20mA into <0.5 kOhm load 0-10 volts > 1kOhm load

Load influence <0.1%

Ripple <0.5% peak-peak at full load Response time <400 msec for 0-99% at full

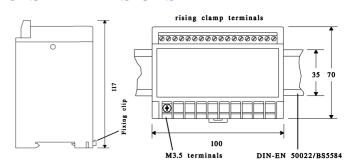
load

Overload <2 x rated value at full load

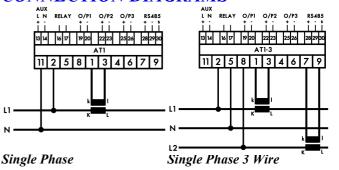
No load voltage < 18 volts

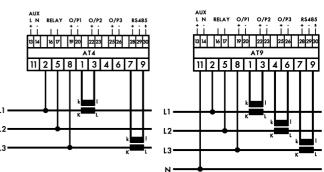
APPROVALS UL, C-UL, CSA

CASE DIMENSIONS



CONNECTION DIAGRAMS





3 Ph 3 W Unbalanced Load

3 Ph 4 W Unbalanced Load